See discussions, stats, and author profiles for this publication at: https://www.researchgate.net/publication/305750140

Effectiveness of school-based humanistic counselling for psychological distress in young people: Pilot randomized controlled trial with follow-up in an ethnically diverse sample

Article ·	July 2016						
OOI: 10.111	1/papt.12102						
TATION	s	READS					
		230	230				
autho	rs, including:						
	Peter Pearce		Mick Cooper				
5	Metanoia Institute	0	University of Roehampton				
	15 PUBLICATIONS 22 CITATIONS		233 PUBLICATIONS 2,739 CITATIONS				
	SEE PROFILE		SEE PROFILE				
<u>()</u>	Joanne Pybis						
ALC: N	British Association for Counselling and Psychotherapy (BACP)						
	19 PUBLICATIONS 144 CITATIONS						
	SEE PROFILE						

Some of the authors of this publication are also working on these related projects:

Mediating factors in chronic pain trials: What are the common underlying mechanisms of change in the psychological therapy of chronic pain? View project

Goals and directionality View project



www.wileyonlinelibrary.com

Effectiveness of school-based humanistic counselling for psychological distress in young people: Pilot randomized controlled trial with follow-up in an ethnically diverse sample

Peter Pearce¹, Ros Sewell¹, Mick Cooper²*, Sarah Osman¹, Andrew J. B. Fugard³ and Joanne Pybis⁴

¹Person Centred Department, Metanoia Institute, London, UK

²Department of Psychology, University of Roehampton, London, UK

³Research Department of Clinical, Educational and Health Psychology, University College London, UK

⁴Research Department, British Association for Counselling and Psychotherapy, Lutterworth, UK

Objectives. The aim of this study was to pilot a test of the effectiveness of school-based humanistic counselling (SBHC) in an ethnically diverse group of young people (aged 11–18 years old), with follow-up assessments at 6 and 9 months.

Design. Pilot randomized controlled trial, using linear-mixed effect modelling and intention-to-treat analysis to compare changes in levels of psychological distress for participants in SBHC against usual care (UC). Trial registration: ISRCTN44253140.

Methods. In total, 64 young people were randomized to either SBHC or UC. Participants were aged between 11 and 18 (M = 14.2, SD = 1.8), with 78.1% of a non-white ethnicity. The primary outcome was psychological distress at 6 weeks (mid-therapy), 12 weeks (end of therapy), 6-month follow-up and 9-month follow-up. Secondary measures included emotional symptoms, self-esteem and attainment of personal goals.

Results. Recruitment and retention rates for the study were acceptable. Participants in the SBHC condition, as compared with participants in the UC condition, showed greater reductions in psychological distress and emotional symptoms, and greater improvements in self-esteem, over time. However, at follow-up, only emotional symptoms showed significant differences across groups.

Conclusions. The study adds to the pool of evidence suggesting that SBHC can be tested and that it brings about short-term reductions in psychological and emotional distress in young people, across ethnicities. However, there is no evidence of longer-term effects.

Practitioner points

• School-based humanistic counselling can be an effective means of reducing the psychological distress experienced by young people with emotional symptoms in the short term.

^{*}Correspondence should be addressed to Mick Cooper, Department of Psychology, University of Roehampton, Holybourne Avenue, London SW15 4JD, UK (email: mick.cooper@roehampton.ac.uk).

2 Peter Pearce et al.

- The short-term effectiveness of school-based humanistic counselling is not limited to young people of a White ethnicity.
- There is no evidence that school-based humanistic counselling has effects beyond the end of therapy.

Levels of mental health problems in children and adolescents are increasing (World Health Organization, 2006). Over fifty per cent of lifelong mental illness begins by 14 years of age, with one in ten young people in the UK suffering from a diagnosable mental health disorder (Kessler *et al.*, 2005; NHS England & Department of Health, 2015). Worldwide, epidemiological studies reveal that up to twenty per cent of the youth population suffer from mental health difficulties (Belfer, 2008). The long-term implications of mental health problems include low levels of educational attainment, financial hardship, high levels of unemployment and family instability (Colman *et al.*, 2009).

Schools have been identified as a 'prime choice' for the delivery of interventions to address emotional difficulties (Kavanagh *et al.*, 2009). They have become a key focus of the UK government's mental health strategy for children and young people (Department for Education, 2016; NHS England & Department of Health, 2015). As a community-wide resource, schools have the potential to maximize the extent to which mental health interventions are socially inclusive (Kavanagh *et al.*, 2009). Young people are as much as ten times more likely to access a school-based mental health service as compared with a non-school-based one (Catron, Harris, & Weiss, 1998; Kaplan, Calonge, Guernsey, & Hanrahan, 1998).

A range of universal, targeted and specialist mental health provisions has been deployed within the school context (Vostanis, Humphrey, Fitzgerald, Deighton, & Wolpert, 2013). For counselling and psychotherapy interventions, meta-analysis indicates an overall effect size (Cohen's *d*) of 0.45 (Baskin *et al.*, 2010). The studies on this meta-analysis are primarily of a cognitive behaviour nature, and CBT has now been established as an effective intervention for a range of clinical presentations (e.g., National Institute for Health and Care Excellence, 2005).

There is a need to develop and test non-CBT forms of therapy. This is for three reasons. First, not all young people improve through CBT (e.g., Brent *et al.*, 1997). Second, research in the adult psychotherapy field indicates that some clients may prefer – and benefit from – a less directive approach (Beutler, Harwood, Michelson, Song, & Holman, 2011; Hatchett, 2015; Sandell, Clinton, Frövenholt, & Bragesjö, 2011). Third, many young people referred to school counselling services do not present with clinical disorders for which CBT has been found effective (Cooper, 2009). Rather, they experience distress related to a range of life difficulties.

Within the UK and other regions of the world (Harris, 2013), a widespread, alternative school-based mental health intervention is counselling, based on the principles of humanistic and integrative therapies (Cooper, 2013). In England, studies suggest that between 61% and 86% of secondary schools provide access to a counsellor (Department for Education, 2015; Hanley, Jenkins, Barlow, Humphrey, & Wigelsworth, 2012) (although, given response biases, the actual proportion may be somewhat lower). The Department for Education (2015) in the UK has now published advice on counselling in schools, which includes the 'strong expectation' that 'over time all schools should make counselling services available to their pupils' (p. 11).

Practice-based evidence indicates that school-based counselling, as delivered in the UK, is associated with significant reductions in psychological distress (Cooper, 2009; Hill *et al.*, 2011). However, there is no controlled evidence to assess the efficacy of the intervention, and the heterogeneity of practices makes any attempts at evaluation

problematic. To address this, *school-based humanistic counselling* (SBHC) has been developed as a standardized form of humanistic school counselling (Cooper *et al.*, 2010). The intervention is grounded in evidence-based competences for effective humanistic counselling with young people (Hill, Roth, & Cooper, 2013; Roth, Hill, & Pilling, 2009).

Three pilot randomized trials have been conducted of SBHC against usual care (UC) for young people experiencing moderate to severe levels of emotional distress (Cooper *et al.*, 2010; McArthur, Cooper, & Berdondini, 2013; Pybis *et al.*, 2014). The UC condition consisted of the schools' pre-existing systems for supporting the emotional health and well-being of their pupils. The total numbers of young people participating in these trials ranged from 31 to 42. These studies found that it was feasible to test the effects of SBHC, with the acceptable levels of recruitment and retention. In addition, on the primary outcome measure of psychological distress (YP-CORE, Twigg *et al.*, 2009, 2015), meta-analysis gave an estimated effect size for the SBHC intervention of 0.59 (95% CI 0.16–1.01) at 6 weeks from baseline and 0.82 (95% CI 0.30–1.35) at 12 weeks from baseline/end of therapy (Cooper, 2013). Methodological limitations were that there were no indications of follow-up outcomes beyond the 12-week endpoint, and ethnic backgrounds of the participants tended to be relatively homogenous (70.7–97.7% White European).

The aim of this present study was to extend this line of research by piloting a randomized controlled trial of SBHC in a more ethnically diverse sample and with the follow-up measures at 6- and 9-month post-baseline assessment (3 and 6 months from the end of intervention), which has not been included in previous studies. In addition, this study aimed to contribute data to an estimate of the effectiveness of SBHC, as required for a power analysis for a definitive trial. Because pilot studies have small sample sizes, individually each provides only an imprecise estimate of effects (Kraemer, Mintz, Noda, Tinklenberg, & Yesavage, 2006). However, meta-analysis allows effect size estimates to be pooled, leading to more precise estimates to help guide a power analysis.

Method

Design

The study was a pilot individual randomized controlled trial, using linear-mixed effect modelling and intention-to-treat analysis to compare changes in levels of psychological distress for participants in school-based humanistic counselling (SBHC) against usual care (UC). This comparison group was chosen – rather than an alternative active treatment, such as CBT– because we wanted to examine the effects of SBHC against the standard non-counselling alternative in the UK.

The required sample size for pilot studies is fiercely debated, with rationales including variance estimate precision, one-sided confidence interval width and often relatively arbitrary rules of thumb (see Cocks & Torgerson, 2013; for a review). We chose a lower bound of 32 participants for the total sample size, following a recommendation by Torgerson and Torgerson (2008, p. 123). This enables a large effect of d = 1 to be detected with 80% power (two-tailed test, 5% significance level) which the authors argue is the minimum one should aim for in pilot studies in case an intervention is 'unexpectedly... extremely effective'. This effect size is greater than the previous effects found for SBHC, but is within the confidence intervals, and meant that we would be unlikely to miss a particularly large impact for the intervention. Torgerson and Torgerson also argue that anything over 30 participants allows a reasonably precise estimate of the variance. As one goal of this study was to contribute towards pooled data for meta-analytic estimating of

4 Peter Pearce et al.

effects for a fully powered trial, we chose to continue recruiting past this minimum mark and took into the study all young people referred – and assessed as eligible – during our one-term recruitment period. In total, we recruited 64 young people to the study. This gives 80% power to detect an effect size of 0.71.

Participants

Recruitment took place during the spring school term, 2013. Participants came from three urban secondary schools in the UK, which provided state-funded day education to young people aged between 11 and 18, each with a diverse population. Two of the schools were mixed sex, and one was a single-sex girls' school. Each of the schools was located in areas of significant deprivation, as indicated by their Income Deprivation Affecting Children Index (IDACI). Here, 15–46% of children aged 0 to 15 in these areas lived in income-deprived families. Inclusion criteria for schools were that they should not already have a pre-existing counselling service. This was to ensure that young people who might otherwise have received counselling would not be allocated to a UC condition.

Inclusion criteria for young people's participation in the study were as follows: (1) aged between 11 and 18 years at baseline assessment; (2) experiencing moderate or high levels of emotional distress, as assessed by a score of 5 or more on the Emotional Symptoms subscale of the self-reported Strengths and Difficulties Questionnaire (SDQ-ES, Goodman, Meltzer, & Bailey, 1998) at baseline assessment; (3) considered capable of giving informed consent for participation in the trial, as assessed by the staff in each school responsible for emotional and behavioural support and by the researcher at baseline assessment and (4) greater than 85% attendance at the school, as assessed by the school. Exclusion criteria were as follows: (1) at serious risk of harm to self or other, as assessed by pastoral care staff and by the researcher at baseline assessment; (2) planning to leave school within the period of the study and (3) involved with other child and young people mental health agencies, as indicated by the pastoral care team and/or the young person at assessment. We also excluded pupils in 'Year 11' (approximate age: 15–16) and 'Year 13' (approximate age: 17–18) as there was a high likelihood that they would be completing their studies that year and would not be available for the follow-up assessment. The young people were not given any financial incentive for participating in the trial.

A total of 116 young people were referred by teaching staff for the assessment (Figure 1). Of these, 64 participants were considered eligible and randomized into the trial: 34 to the SBHC condition and 30 to the UC condition. Completion rates for our assessment points ranged from 70.3% (9-month follow-up) to 95.3% (end of therapy).

The mean age of the 64 randomized participants was 14.2 (SD = 1.8) years old (Table 1). Nine were male, and 55 were female. Most commonly, participants were from a Black ethnic background (including African, Caribbean and Black British, n = 25), with 10 from a mixed ethnic background, 10 from a white British ethnic background, three from an Asian ethnic background and 16 classifying themselves as 'White other' or 'other'.

Measures

The primary outcome measure was the Young Person's CORE (YP-CORE). This is a self-report measure of psychological distress in young people (Twigg *et al.*, 2009, 2015) and the most commonly used outcome measure in secondary school-based counselling in the UK (Cooper, 2013). Young people are asked to rate their psychological distress on ten

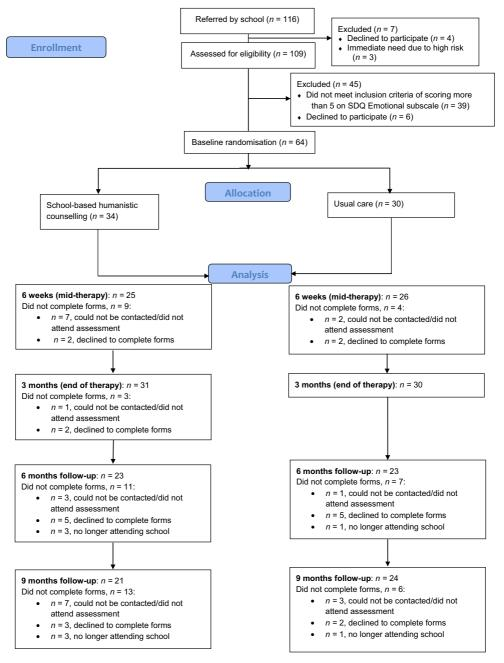


Figure 1. Participant flow diagram.

items using a five-point scale (0–4), giving a total score between 0 and 40, with higher scores indicating greater levels of distress. The YP-CORE measure has been shown to be acceptable to young people, with a good level of internal consistency (Cronbach's $\alpha = .85$; Twigg *et al.*, 2009), test–retest stability (Pearson's r = .76, Twigg *et al.*, 2015) and a differentiation between means for clinical and non-clinical samples (19.0 [*SD* = 7.5]

6 Peter Pearce et al.

	UC (n = 30)	SBHC (n = 34)	Total ($n = 64$)
Mean age in years (SD)	14.0 (1.7)	14.3 (1.8)	14.2 (1.8)
Age (<i>n</i> , %)			
ТГ ́	l (3.3%)	0 (0.0%)	l (l.6%)
12	5 (16.7%)	4 (11.8%)	9 (14.1%)
13	7 (23.3%)	12 (35.3%)	19 (29.7%)
14	7 (23.3%)	4 (11.8%)	(17.2%)
15	5 (16.7%)	5 (14.7%)	10 (15.6%)
16	0 (0.0%)	4 (11.8%)	4 (6.3%)
17	5 (16.7%)	3 (8.8%)	8 (12.5%)
18	0 (0.0%)	2 (5.9%)	2 (3.1%)
Gender (<i>n</i> , %)	, , , , , , , , , , , , , , , , , , ,		
Male	3 (10.0%)	6 (17.6%)	9 (14.1%)
Female	27 (90.0%)	28 (82.4%)	55 (85.9%)
Ethnic origin (n, %)			· · · ·
White British	7 (23.3%)	3 (8.8%)	10 (15.6%)
White Other	I (3.3%)	3 (8.8%)	4 (6.3%)
Black/Black British	9 (30.0%)	16 (47.1%)	25 (39.1%)
Asian/Asian British	2 (6.7%)	I (2.9%)	3 (4.7%)
Mixed Background	5 (16.6%)	5 (14.7%)	10 (15.6%)
Other	6 (19.9%)	6 (17.5%)	12 (18.8%)

Table 1. Demographic information for randomized participants

and 9.4 [SD = 7.3], respectively, Twigg *et al.*, 2015). For the present sample, the internal consistency at 12 weeks was $\alpha = .82$.

The self-report Strengths and Difficulties Questionnaire (SDQ) is a widely used brief behavioural screening instrument for children and young people aged 11–16 (Goodman, 2001). The measure consists of 25 items which are grouped into five subscales. Four of these are distress-related: emotional symptoms (SDQ-ES), conduct problems (SDQ-CP), hyperactivity (SDQ-HA) and peer problems (SDQ-PP), and one is strength-related: prosocial (SDQ-PS). Young people are asked to rate the 25 items according to how they have been feeling over the past 6 months (at assessment) and past month (at follow-up). The Total Difficulties score of the SDQ (SDQ-TD) is generated by summing the scores on four distress-related scales. Convergent validity for the overall SDQ-TD scale has been demonstrated (e.g., Cooper, Stewart, Sparks, & Bunting, 2013), and internal consistency has been found to be acceptable (Cronbach's $\alpha = .82$ and .78, Goodman *et al.*, 1998; McArthur et al., 2013). However, evidence has been found of low reliability and poorly fitting items on some subscales (Hagquist, 2007). For the present sample, the internal consistency at 12 weeks for total difficulties was .70, and it was .63 for emotional symptoms, .53 for conduct problems, .70 for hyperactivity, .58 for peer problems and .80 for pro-social.

The Rosenberg (1965) Self-Esteem Scale (RSES) comprises ten items that are rated on a 4-point scale from 'Strongly disagree' to 'Strongly agree'. It was originally developed for use with young people and has since been established as a reliable and valid measure of self-esteem (Blascovich & Tomaka, 1993). A cross-cultural evaluation of the RSES in 53 nations revealed the RSES factor structure as consistent across nations (Schmitt & Allik, 2005), with a mean Cronbach's α of .81. In the present sample, the RSES had an internal consistency of .90 at 12 weeks.

The goal-based outcomes (GBO) tool is a personalized questionnaire developed for use with under 18 (Law, 2009). Young people are asked to identify up to three goals for therapy and, at each of the time points, rate on a 0–10 scale how much progress they feel they have made towards that goal. The GBO tool has shown convergent validity against measures of functioning and psychosocial difficulties, and acceptable levels of internal consistency ($\alpha = .71$, Edbrooke-Childs, Jacob, Law, Deighton, & Wolpert, 2015). The internal consistency in the present sample was .83 at 12 weeks.

Interventions

School-based humanistic counselling

Counsellors were asked to offer school-based humanistic counselling (SBHC), delivered in up to twelve weekly sessions of approximately 45 min each. This therapy is based on competences for humanistic psychological therapy (Roth *et al.*, 2009) which have been adapted for young people (Hill *et al.*, 2013) and are derived from the person-centred and experiential approach to therapy (Rogers, 1959; Sanders & Hill, 2014). The assumption underlying SBHC is that young people have the capacity to successfully address difficulties in their lives if they have an opportunity to talk through these problems with an empathic, supportive adult. School-based humanistic counselling uses a range of techniques to facilitate this process, including active listening, empathic reflections and helping clients to reflect on their emotions and behaviours. In contrast to CBT, SBHC is a non-directive intervention, and counsellors are required to 'clearly and consistently follow the client's lead' (Freire, Elliott, & Westwell, 2014, p.3). This means refraining from conveying to their client's interpretations, advice or psychoeducational input.

Usual care

Usual care consisted of all supports and mechanisms the schools put into place, as detailed in the Department for Education guidance on supporting pupil's well-being (Department for Education, 2016; Public Health England, 2015). This is a whole-school approach to supporting children's emotional well-being. For schools in this study, support was available from school nurses and class teachers, and the special education needs coordinator and their team, and (peer) mentors. Schools in this study also had specific *Pastoral Care Teams*. These teams included one or two members of staff who were trained to support pupils with difficulties and to whom pupils could self-refer or be referred to by other staff. Specific counselling services were not provided in any of the study schools. However, pupils could be referred to services outside the school, such as their primary care physician or specialist child and adolescent mental health service (CAMHS).

Those allocated to the UC condition were informed that, 9 months from assessment, they could receive a standard programme of weekly counselling for up to one school term. Twenty-six of the UC participants (86.7%) chose to do so. However, due to delays in organizing the 9-month follow-up interviews, not all participants completed the interviews within the 9-month time frame. Hence, 13 of these UC participants (43.3% of all UC participants) began counselling before their 9-month follow-up assessment. For ethical reasons, we felt it would not have been appropriate to delay the start of their counselling until after this assessment point, and following best practice for intention-to-treat analyses, we continue to report on these 9-month follow-up results. These UC

participants who began counselling had a mean of 4.8 sessions of counselling prior to 9month follow-up (median 5, range 4–6 sessions). This meant that participants in the UC condition who completed the 9-month follow-up assessment had had a mean of 2.3 sessions of SBHC (mode 0, interquartile range 0–4.25, range 0–6), while those in the SBHC condition had had a mean of 7.5 sessions (mode 10, interquartile range 6–10, range 2–10).

Procedures

Ethical approval was obtained from the relevant university ethics committee.

Contact was made with secondary schools across inner London, and four schools indicated an interest in participating in the trial. The leadership team in each of the four schools were visited by members of the research team, and the details of the study were presented and discussed. Based on the school inclusion criteria, an assessment of the number of referrals needed and the schools' capacities to participate, three of the four schools were identified for participation in the trial. Consent from stakeholders in each participating school was obtained.

Teachers responsible for pupil well-being at the selected schools were provided with training about the participant selection criteria and asked to identify young people whom they thought might benefit from counselling. The Pastoral Care Team were also asked to confirm whether the pupils identified would be able to provide consent. In the UK, consent made by a young person under the age of 16 follows the 'Gillick competence' principle arising from a legal ruling in the case of Gillick v Norfolk (1985; Cornock, 2007; Fallon, 2003) that a young person is able to provide consent for treatment based on their intellectual and emotional competence, and their understanding of the proposed treatment and its implications.

Parents or carers of pupils deemed to be potentially eligible – and who were interested in, and willing to, participate in the study and willing for their parents or carers to be informed –were sent letters with further information about the study. The letters included an opt-out consent form for parents who did not want their young person to participate. If a parent or carer did not opt their young person out of the study, the young person then met with the researcher in a confidential and secure environment in the school. If young people consented to participate in the study and met all inclusion criteria, they were randomized to SBHC or UC using an automated text-based system and advised immediately of their allocation. Blocked randomization was performed, stratified by school to balance the group sizes in each condition at each school. A block size of six and an allocation ratio of 1:1 were specified.

At baseline, mid-therapy (6 weeks from baseline), end of therapy (12 weeks from baseline), 6-month follow-up (from baseline) and 9 month follow-up (from baseline), participants met individually with a researcher to complete the psychological measures. The researchers were blind to the participants' allocations.

Counsellors

There were four counsellors employed to work within the trial, all females, with a mean age of 49 years. All had a minimum of 3 years of person-centred counselling training and the qualification to practise as a counsellor in the UK. They had also completed additional training in working with young people. The four counsellors were chosen from eight shortlisted applicants following a selection process that included observation of live counselling practice. Counsellors were asked to study a manual of humanistic

competences (Roth *et al.*, 2009) and to deliver their counselling accordingly. The counsellors were new to each school and worked on a paid basis.

To assess adherence to these competences, two 10-minute audio segments of sessions were randomly selected for each counsellor and rated for adherence to humanistic competences using the Person-Centred & Experiential Psychotherapy Scale (PCEPS, Freire *et al.*, 2014). In this validated measure, external judges are asked to rate the segments on 15 scales, ranging from 1 to 6, with greater scores indicating greater adherence to competences. There were three judges. Two were members of the research team (the first and second authors) who rated the segments together, and the third was an independent expert in person-centred and experiential therapy. There was high agreement in the ratings between the research team members and the independent expert (r = .97). Practice was deemed to be adherent to SBHC if the total score on the PCEPS scale was 60 or above (average rating of 4 or more per item). The average score across all counsellors was 61.7 (SD = 4.0). In one instance, practice did not meet the required standard (score = 52.5). This was recorded and discussed in detail with the counsellor to look at ways of facilitating increased adherence. Feedback on practice was provided to all of the counsellors.

Testers

A team of independent testers with experience of working with young people were recruited to undertake the assessments within the trial. Testers attended one full-day training in which they were familiarized with procedures for the assessments, the use of and scoring of the outcome measures and the eligibility criteria for randomization.

During the initial assessments, it became apparent that some participants were not able to complete the measures independently. Our sample, with its diverse inner city profile, had many students with a below-average English-reading level. This was often as a consequence of having had disruptions to their education as recent asylum seekers/ refugee families, with English as an additional language. On discussion with the schools, and in line with other research where a high proportion of participants have had reading difficulties (e.g., Barr, Hodge, Leeven, Bowen, & Knox, 2012; Miranda *et al.*, 2006), it was decided the measures should be administered orally by the testers, with the testers recording participants' responses. For the purpose of consistency, this testing method was then adopted for all participants across all sites. Testers were trained to follow standard administration instructions in order to reduce variation and ensure quality.

Data analysis

Data were analysed using R version 3.2.3 (R Core Team, 2014). Descriptive statistics were calculated for the continuous variables, and SDQ scores were categorized using a four-level system (see http://sdqinfo.org). Here, participants scoring within the 80% lowest difficulty scores of a population are classified as 'close to average', the next 10% 'slightly raised', the next 5% 'high' and the top 5% 'very high'.

Multilevel models were fitted using lmer (Bates, Maechler, Bolker, & Walker, 2015) for each outcome measure, with fixed effects of time (as a category, to make nonlinear effects more transparent, with the first time point as the comparison level), group (counselling vs. usual care) and school (because there were three schools, a fixed rather than random effect was used for school). A random intercept by participant was used. The key tests for the effectiveness of counselling were the interactions between time and group on each measure. These were tested using log-likelihood ratio (LLR) tests (asymptotically χ^2 distributed with 4 degrees of freedom for the interaction) and are reported both with and without correction for multiple testing using the Bonferroni–Holm procedure (Holm, 1979). The level of statistical significance was set to .05. Estimates of the simple effect sizes are provided as mean differences with 95% confidence intervals as computed from the multilevel model interaction coefficients. Standardized effect sizes were calculated by dividing the multilevel model-estimated mean intervention effect at each time point by the pooled pre-intervention standard deviation. The primary analyses use intention to treat; that is, participants were analysed in the group they were assigned at randomization. Additional analyses were also performed excluding 9-month assessment data points from participants in UC who had attended one or more counselling sessions before their assessment.

Results

At baseline, the mean scores on the YP-CORE for participants in the SBHC and UC groups were 18.94 (SD = 7.31) and 19.07 (SD = 5.91), respectively (see Table 2 for baseline

	Counselling			Usual care			Combined		
	Mean	SD	N	Mean	SD	N	Mean	SD	N
YP-CORE	18.94	7.31	34	19.07	5.91	30	19.00	6.64	64
SDQ Total	20.18	4.06	34	20.47	4.81	30	20.31	4.40	64
SDQ Prosocial	7.65	1.79	34	7.47	2.65	30	7.56	2.22	64
SDQ Emotion	6.68	1.34	34	6.53	1.46	30	6.61	1.39	64
SDQ Conduct	3.53	1.96	34	3.90	1.56	30	3.70	1.78	64
SDQ Hyper	5.97	2.12	34	6.27	2.42	30	6.11	2.25	64
SDQ Peer Problems	4.00	2.07	34	3.77	2.40	30	3.89	2.22	64
RSES	16.03	5.20	34	15.72	5.46	29	15.89	5.28	63
Goals (average)	2.67	1.72	31	2.85	1.79	28	2.75	1.74	59

 Table 2. Characteristics for continuous measures at baseline

 Table 3. Baseline SDQ four-band categorizations (% of participants within group) as close to average and levels above average (or below average, for the SDQ-PS subscale)

		Counselli	ng	Pastoral care				
	Close to average	Slightly raised (/lowered)	High (/low)	Very high (/low)	Close to average	Slightly raised (/lowered)	High (/low)	Very high (/low)
SDQ Total	6	21	24	50	10	17	13	60
SDQ Prosocial	71	21	6	3	70	10	7	13
SDQ Emotion	0	21	29	50	0	33	23	43
SDQ Conduct	56	18	9	18	37	33	17	13
SDQ Hyper	44	18	12	26	33	20	13	33
SDQ Peer Problems	26	21	24	29	30	30	10	30

characteristics on continuous measures). Based on the SDQ four-level taxonomy, 50% of young people in the SBHC group had very high levels of total difficulties, and 24% had high levels, with 60% and 13%, respectively, for the UC participants (see Table 3).

Following Bonferroni–Holm correction for multiple testing, scores on the YP-CORE, SDQ-ES and RSES showed a statistically significant interaction between group and time effects (LLR = 15.7, adjusted p = .028; LLR = 23.3, adjusted p < .001; LLR = 15.2, adjusted p = .03, respectively; Table 4). This indicates that participants in the SBHC condition, as compared with participants in the UC condition, showed a greater reduction in psychological distress and emotional symptoms, and a greater improvement in self-esteem, over time. Without correction, the group by time effect for the SDQ-TD was also statistically significant (LLR = 13.6, unadjusted p = .009, adjusted p = .053). There were no significant group by time effects for conduct problems, hyperactivity, peer problems, pro-social and goal attainment.

The descriptive statistics for all outcome measures, and estimates of the differences between SBHC and UC, are presented in Table 5. Figure 2 shows the model-estimated mean differences for all measures between time and group. On all three measures for which there was a significant group by time interaction, there was a significant difference at end of therapy, with standardized mean differences of 0.86 on the YP-CORE, 1.33 on the SDQ-ES and 0.75 on the RSES. Additionally, the SDQ-ES subscale showed a significant difference at all time points (standardized mean difference = 0.77 at 6 weeks (mid-intervention), 1.59 at 6-month follow-up and 0.81 at 9-month follow-up). However, on the YP-CORE and RSES, differences were no longer significant at 6- or 9-month follow-up.

The data were reanalysed excluding 9-month follow-up data from UC participants who attended any counselling session before being assessed, leaving 21 SBHC and 11 UC participants (Table 6). The overall pattern of results – that is in terms of which confidence intervals included and excluded zero – was identical to the intention-to-treat analysis.

Discussion

In terms of feasibility, our pilot study indicated that we could successfully recruit to a trial of school-based counselling with an ethnically diverse, inner city population. Retention rates were acceptable at mid-therapy and end of therapy, although by 6-month and 9-month follow-up, they were dropping to marginal levels of acceptability. This suggests that, for future trials, it may be important to develop strategies for maximizing retention at

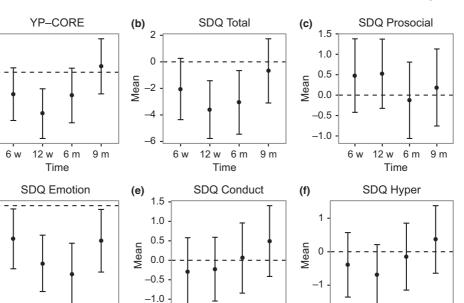
Outcome	LLR	Þ	Adjusted p
YP-CORE	15.7	.003	.028
SDQ Total	13.6	.009	.053
SDQ Prosocial	3.0	.564	1.000
SDQ Emotion	23.3	<.001	.001
SDQ Conduct	3.2	.524	1.000
SDQ Hyper	4.9	.298	1.000
SDQ Peer Problems	4.5	.338	1.000
RSES	15.2	.004	.030
Goals	9.0	.062	.311

Table 4. Log-likelihood ratio (LLR) tests of the interaction between intervention group and time. The adjusted *p*-value uses Bonferroni–Holm adjustment

	Co	unselling	5	Usual care		Model-	estimated	mean diffe	rence	
	Mean	SD	N	Mean	SD	N	Estimate	95%	6 CI	SMD
YP-CORE										
6 weeks	16.32	8.89	25	19.08	6.16	26	-3.03	-6.65	0.61	-0.46
12 weeks	12.61	7.57	31	19.30	6.92	30	-5.70	-9.13	-2.28	- 0.86
6 months	13.48	7.17	23	16.57	6.69	23	-3.20	-6.96	0.56	-0.48
9 months	16.14	6.84	21	14.92	7.99	24	0.81	-2.98	4.61	0.12
SDQ Total										
6 weeks	17.24	6.92	25	19.27	4.96	26	-2.05	-4.35	0.26	-0.47
12 weeks	14.45	5.38	31	18.80	4.63	30	-3.60	-5.77	-I.42	- 0.82
6 months	14.70	5.12	23	17.65	5.75	23	-3.05	-5.45	-0.66	-0.69
9 months	15.38	6.17	21	16.38	6.46	24	-0.68	-3.10	1.74	-0.15
SDQ Prosocia										
6 weeks	7.76	1.67	25	7.50	2.61	26	0.48	-0.42	1.38	0.22
12 weeks	8.29	1.62	31	7.43	2.56	30	0.52	-0.32	1.37	0.24
6 months	7.65	2.04	23	7.96	2.25	23	-0.13	-1.06	0.81	-0.06
9 months	7.67	1.65	21	7.25	2.67	24	0.19	-0.76	1.13	0.08
SDQ Emotion										
6 weeks	4.88	2.26	25	5.58	2.10	26	-1.06	-2.02	-0.10	-0.77
12 weeks	4.00	2.22	31	5.80	2.09	30	-1 .85	-2.75	-0.95	-1.33
6 months	3.48	1.88	23	5.52	2.47	23	-2.20	-3.19	-1 .20	-1. 59
9 months	3.95	2.01	21	4.88	2.94	24	- 1.12	-2.13	- 0.12	- 0.8 I
SDQ Conduct										
6 weeks	3.52	2.37	25	3.85	1.71	26	-0.29	-1.16	0.58	-0.16
12 weeks	2.74	1.93	31	3.47	1.81	30	-0.23	-1.05	0.59	-0.13
6 months	3.35	1.75	23	3.30	1.87	23	0.06	-0.84	0.96	0.03
9 months	3.24	2.10	21	3.17	1.90	24	0.49	-0.42	1.40	0.28
SDQ Hyper										
6 weeks	5.36	2.87	25	6.04	2.32	26	-0.39	-1.35	0.57	-0.17
12 weeks	5.00	2.39	31	6.13	2.42	30	-0.69	-I.60	0.21	-0.3 I
6 months	5.09	2.43	23	5.48	2.79	23	-0.15	-1.15	0.85	-0.06
9 months	5.33	2.63	21	5.38	2.86	24	0.37	-0.64	1.38	0.16
SDQ Peer Pro										
6 weeks	3.48	1.90	25	3.81	2.53	26	-0.30	-1.21	0.62	-0.13
12 weeks	2.71	1.90	31	3.40	2.31	30	-0.83	-1.6 9	0.03	-0.37
6 months	2.78	1.81	23	3.35	1.92	23	-0.78	-1.73	0.17	-0.35
9 months	2.86	1.98	21	2.96	2.29	24	-0.42	-1.38	0.54	-0.19
RSES										
6 weeks	16.80	5.93	25	14.85	4.95	26	1.84	-0.63	4.31	0.35
12 weeks	19.67	5.29	30	14.60	5.40	30	3.98	1.64	6.33	0.75
6 months	17.91	6.11	23	15.17	7.14	23	2.14	-0.42	4.71	0.41
9 months	17.43	4.96	21	17.21	6.47	24	-0.37	-2.95	2.22	-0.07
Goals (average										
6 weeks	4.55	2.24	20	3.01	1.88	25	1.77	0.36	3.18	1.02
12 weeks	5.56	2.52	26	4.21	2.49	29	1.36	0.04	2.69	0.78
6 months	6.10	2.66	23	4.72	2.43	23	1.69	0.30	3.09	0.97
9 months	6.62	2.33	21	5.25	2.78	24	1.58	0.17	2.99	0.91
	0.02	2.55	- 1	5.25	2.70	- 1	1.50	v.17	2.//	3.71

Table 5. Descriptive statistics and mean difference between groups estimated from the multilevel models

Note. Standardized mean differences (SMD) were computed by dividing the mean difference estimate by the pre-intervention SD. Statistically significant effects (95% confidence intervals excluding zero) are in bold.



(a)

Mean

(d)

Mean

0

-2

5

-5

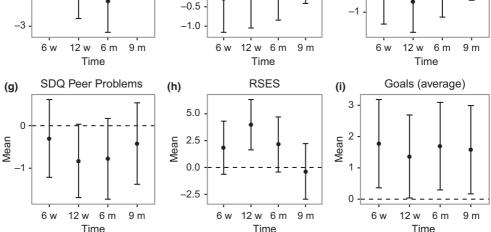


Figure 2. Model-estimated mean difference (and 95% Cls) between counselling and usual care at midtherapy (6 weeks), end of therapy (12 weeks), 6-month follow-up and 9-month follow-up for each outcome variable.

follow-up. For future studies, it will also be essential to schedule the follow-up assessments in such a way that they are completed before UC participants commence counselling.

An important learning from this study was that, within this sample, a significant minority of young people could not independently complete our measures. The strategy that we used to address this – oral administration – has the limitation that our measures had not been validated for use in this way. Although the testers were blind to the participants' allocation (reducing the risk of interview bias), it remains possible that young people in the two conditions were differentially influenced in their responses. In particular, as a consequence of demand characteristics, those in the counselling arm may have experienced greater pressure to report positive results. Future research, therefore, may need to consider use of measures that have been validated for oral administration, that require a lower reading age or that are observer-completed.

	Model-estimated mean difference						
	Estimate	95%	S CI	SMD			
YP-CORE	-1.55	-5.96	2.85	-0.23			
SDQ Total	-0.10	- 2.9 I	2.70	-0.02			
SDQ Prosocial	-0.07	-1.17	1.03	-0.03			
SDQ Emotion	-1 .46	-2.63	- 0.29	-1.05			
SDQ Conduct	1.00	-0.05	2.04	0.56			
SDQ Hyper	0.71	-0.49	1.90	0.31			
SDQ Peer Problems	-0.4I	-1.54	0.72	-0.18			
SEQ	-0.55	-3.57	2.48	-0.11			
Goals (average)	1.73	0.12	3.35	1.00			

				1 1 1
I able 6 Reanalysis e	voluding 9-month	data trom U(p	articipants who ha	d attended any sessions
i abic of iteanalysis c		data nonnoc p	ai deipanto mito na	

Note. Mean differences between groups at 9-month follow-up were estimated from the multilevel models. Standardized mean differences (SMD) computed by dividing the mean difference estimate by the baseline SD. Statistically significant effects (95% confidence intervals excluding zero) are in bold.

Using an ethnically diverse sample, the results of this study are consistent with previous outcome evidence at the mid-therapy and end of therapy (Cooper *et al.*, 2010; McArthur *et al.*, 2013; Pybis *et al.*, 2014). SBHC brought about significant reductions in psychological and emotional distress, but had no significant impact in areas such as peer problems, conduct problems and hyperactivity. However, in contrast to previous studies, the present study found that SBHC brought about significant improvements in self-esteem but not personal goal attainment. Overall, the data suggest that the principal effects of SBHC are in the emotional and self-perceptual – rather than behavioural – domains, as would generally be predicted by humanistic theory (Rogers, 1959).

The findings from this study found no evidence that SBHC had enduring effects after the end of therapy. The one exception to this was that participants in the SBHC group, at 6- and 9-month follow-up, showed lower levels of emotional symptoms than those in UC. Our sensitivity analysis suggests that this attenuation of effects was not because some participants in the UC group had had counselling by 9-month follow-up. However, further research is needed here, with larger samples, to test this adequately.

More generally, as a test of the effectiveness of SBHC, the study is limited by its sample size. Although this is larger than in previous pilot studies of this intervention, it remains underpowered. Hence, Type II errors may have been made, with the study failing to detect effects that SBHC actually has. The dropout rates at 6- and 9-month follow-up also make estimations of effects less exact, as does the poor internal consistency of some SDQ subscales. In addition, the outcome data may have been biased by the verbal administration of measures. Another important limitation is that the study was only conducted in schools without a pre-existing counselling service, which now represents only a minority of schools in the UK. The external validity of the study was also limited by the fact that the ethnicity of our participants, although more mixed than in previous trials of SBHC, was not representative of the national composition (in which there is a greater proportion of people with Asian ethnicities and fewer with Black ethnicities, Office for National Statistics, 2011). The proportion of females in our study, 90%, was also higher than is typical of school-based counselling clients (approximately 60%, Cooper, 2013).

Finally, the comparison against usual care means that we do not know whether nonspecific therapy factors – such as placebo expectations, or time spent with an adult – were responsible for positive outcomes; and data on the nature of the UC intervention were not available.

Summary

The findings from this pilot randomized controlled trial suggest that it is feasible to test the effectiveness of SBHC in an ethnically diverse sample, using follow-up measures. The findings also add to the pool of data suggesting that SBHC can bring about short-term reductions in psychological and emotional distress. However, the study provides no evidence for the long-term benefits of this intervention.

Acknowledgements

Thanks to all participants, counsellors and to Michael Barkham, Peter Bower, Chris Evans and Rahul Jalil. This research was supported by funding from the British Association for Counselling and Psychotherapy and the Metanoia Institute. Joanne Pybis is Research Facilitator for the British Association for Counselling and Psychotherapy.

References

- Barr, W., Hodge, S., Leeven, M., Bowen, L., & Knox, P. (2012). Emotional support and counselling for people with visual impairment: Quantitative findings from a mixed methods pilot study. *Counselling and Psychotherapy Research*, 12(4), 294–302. doi:10.1080/14733145.2012. 663776
- Baskin, T. W., Slaten, C. D., Crosby, N. R., Pufahl, T., Schneller, C. L., & Ladell, M. (2010). Efficacy of counselling and psychotherapy in schools: A meta-analytic review of treatment outcome studies. *The Counselling Psychologist*, 38(7), 878–903. doi:10.1177/0011000010369497
- Bates, D., Maechler, M., Bolker, B., & Walker, S. (2015). Fitting linear mixed-effects models using lme4. *Journal of Statistical Software*, 67(1), 1–48. doi:10.18637/jss.v067.i01
- Belfer, M. L. (2008). Child and adolescent mental disorders: The magnitude of the problem across the globe. *Journal of Child Psychology and Psychiatry*, 46(3), 226–236. doi:10.1111/j.1469-7610.2007.01855.x
- Beutler, L. E., Harwood, T. M., Michelson, A., Song, X., & Holman, J. (2011). Resistance/reactance level. *Journal of Clinical Psychology*, 67(2), 133–142. doi:10.1002/jclp.20753
- Blascovich, J., & Tomaka, J. (1993). Measures of self-esteem. In J. P. Robinson, P. R. Shaver & L. S.
 Wrightsman (Eds.), *Measures of personality and social psychological attitudes* (pp. 115–160).
 Ann Arbor, MI: Institute for Social Research.
- Brent, D. A., Holder, D., Kolko, D., Birmaher, B., Baugher, M., Roth, C., ... Johnson, B. A. (1997). A clinical psychotherapy trial for adolescent depression comparing cognitive, family, and supportive therapy. *Archives of General Psychiatry*, 54, 877–885. doi:10.1001/archpsyc. 1997.01830210125017
- Catron, T., Harris, V. S., & Weiss, B. (1998). Posttreatment results after 2 years of services in the Vanderbilt School-Based Counselling Project. In M. H. Epstein, K. Kutash & A. Duchnowski (Eds.), Outcomes for children and youths with emotional and behavioral disorders and their families: Programs for evaluating best practice (pp. 633–656). Austin, TX: Pro-ED.
- Cocks, K., & Torgerson, D. J. (2013). Sample size calculations for pilot randomized trials: A confidence interval approach. *Journal of Clinical Epidemiology*, 66(2), 197–201. doi:10.1016/ j.jclinepi.2012.09.002

- Colman, I., Murray, J., Abott, R. A., Maughan, B., Kuth, D., Croudace, T. J., & Jones, P. B. (2009). Outcomes of conduct problems in adolescence: 40 year follow-up of national cohort. *British Medical Journal (Clinical Research Edition)*, 338, a2981. doi:10.1136/bmj.a2981
- Cooper, M. (2009). Counselling in UK secondary schools: A comprehensive review of audit and evaluation studies. *Counselling and Psychotherapy Research*, *9*(3), 137–150. doi:10.1080/14733140903079258
- Cooper, M. (2013). School-based counselling in UK secondary schools: A review and critical evaluation. Lutterworth, UK: BACP/Counselling MindEd.
- Cooper, M., Rowland, N., McArthur, K., Pattison, S., Cromarty, K., & Richards, K. (2010). Randomised controlled trial of school-based humanistic counselling for emotional distress in young people: Feasibility study and preliminary indications of efficacy. *Child and Adolescent Psychiatry and Mental Health*, 4(1), 1–12. doi:10.1186/1753-2000-4-12
- Cooper, M., Stewart, D., Sparks, J. A., & Bunting, L. (2013). School-based counselling using systematic feedback: A cohort study evaluating outcomes and predictors of change. *Psychotherapy Research*, 23, 474–488. doi:10.1080/10503307.2012.735777
- Cornock, M. (2007). Fraser guidelines or Gillick Competence? *Journal of Children's and Young People's Nursing*, 1(3), 142.
- Department for Education (2015). *Counselling in schools: A blueprint for the future*. London, UK: The Author. Retrieved from https://www.gov.uk/government/publications/counselling-in-schools
- Department for Education (2016). *Mental health and behaviour in schools: Departmental advice for school staff.* London, UK: The Author. Retrieved from http://dera.ioe.ac.uk/22511/1/ Mental_Health_and_Behaviour_Information_and_Tools_for_Schools_240515.pdf
- Edbrooke-Childs, J., Jacob, J., Law, D., Deighton, J., & Wolpert, M. (2015). Interpreting standardized and idiographic outcome measures in CAMHS: What does change mean and how does it relate to functioning and experience? *Child and Adolescent Mental Health*, *20*(3), 142–148. doi:10.1111/camh.12107
- Fallon, D. (2003). Gillick v West Norfolk and Wisbeck Area Health Authority and the DHSS (1985). *Journal of Clinical Nursing*, 12(1), 12.
- Freire, E., Elliott, R., & Westwell, G. (2014). Person Centred and Experiential Psychotherapy Scale (PCEPS): Development and reliability of an adherence/competence measure for person-centred and experiential psychotherapies. *Counselling and Psychotherapy Research*, 14(3), 220–226. doi:10.1080/14733145.2013.808682
- Goodman, R. (2001). Psychometric properties of the strengths and difficulties questionnaire. *Journal of the American Academy of Child and Adolescent Psychiatry*, 40(11), 1337–1345. doi:10.1097/00004583-200111000-00015
- Goodman, R., Meltzer, H., & Bailey, V. (1998). The strengths and difficulties questionnaire: A pilot study on the validity of the self-report version. *European Child and Adolescent Psychiatry*, 7(3), 125–130.
- Hagquist, C. (2007). The psychometric properties of the self-reported SDQ–an analysis of Swedish data based on the Rasch model. *Personality and Individual Differences*, 43(5), 1289–1301. doi:10.1016/j.paid.2007.03.022
- Hanley, T., Jenkins, P., Barlow, A., Humphrey, N., & Wigelsworth, M. (2012). *A scoping review of the access to secondary school counselling*. Lutterworth, UK: BACP Internal Document.
- Harris, B. (2013). *International school-based counselling*. Lutterworth, UK: BACP/Counselling MindEd.
- Hatchett, G. T. (2015). Development of the preferences for college counselling inventory. *Journal of College Counselling*, *18*(1), 37–48. doi:10.1002/j.2161-1882.2015.00067
- Hill, A., Cooper, M., Pybis, J., Cromarty, K., Pattison, S., & Spong, S. (2011). *Evaluation of the Welsb School-based counselling strategy*. Cardiff, UK: Welsh Government Social Research.
- Hill, A., Roth, A., & Cooper, M. (2013). *The competences required to deliver effective humanistic counselling for young people*. Lutterworth, UK: BACP.

- Holm, S. (1979). A simple sequentially rejective multiple test procedure. Scandinavian Journal of Statistics, 6(2), 65–70.
- Kaplan, D. W., Calonge, B. N., Guernsey, B. P., & Hanrahan, M. B. (1998). Managed care and schoolbased health centers: Use of health services. *Archives of Pediatrics and Adolescent Medicine*, *152*(1), 25–33. doi:10.1001/archpedi.152.1.25
- Kavanagh, J., Oliver, S., Caird, J., Tucker, H., Greaves, A., Harden, A., & Thomas, J. (2009). Inequalities and the mental health of young people: A systematic review of secondard schoolbased cognitive behavioural interventions. London, UK: Social Science Research Unit.
- Kessler, R., Berglund, P., Demler, O., Jin, R., Merikangas, K. R., & Walters, E. E. (2005). Lifetime prevalence and age-of-inset distributions of DSM-IV disorders in the National Comorbidity Survey Replication. Archives of General Psychiatry, 62(6), 593–602. doi:10.1001/archpsyc.62.6.593
- Kraemer, H. C., Mintz, J., Noda, A., Tinklenberg, J., & Yesavage, J. A. (2006). Caution regarding the use of pilot studies to guide power calculations for study proposals. *Archives of General Psychiatry*, 63(5), 484–489. doi:10.1001/archpsyc.63.5.484
- Law, D. (2009). *Goal Based Outcomes (GBOs): Some useful information*. London, UK: CAMHS Outcome Research Consortium.
- McArthur, K., Cooper, M., & Berdondini, L. (2013). School-based humanistic counselling for psychological distress in young people: Pilot randomised controlled trial. *Psychotherapy Research*, 23(3), 355–365. doi:10.1080/10503307.2012.726750
- Miranda, J., Green, B. L., Krupnick, J. L., Chung, J., Siddique, J., Belin, T., & Revicki, D. (2006). Oneyear outcomes of a randomized clinical trial treating depression in low-income minority women. *Journal of Consulting and Clinical Psychology*, 74(1), 99–111. doi:10.1037/0022-006X.74.1.99
- National Institute for Health and Care Excellence (2005). Depression in children and young people identification and management in primary, community and secondary care. NICE clinical guideline 28. Retrieved from http://www.nice.org.uk/guidance/cg28/resources/guidancedepression-in-children-and-young-people-pdf. Accessed 09 September 2014.
- NHS England & Department of Health (2015). *Future in mind: Promoting, protecting and improving our children and young people's mental health and well-being*. London, UK: Author. Retrieved from https://www.gov.uk/government/uploads/system/uploads/ attachment_data/file/414024/Childrens_Mental_Health.pdf
- Office for National Statistics (2011). Ethnicity and National Identity in England and Wales: 2011. Retrieved from Office for National Statistics website: http://www.ons.gov.uk/ peoplepopulationandcommunity/culturalidentity/ethnicity/articles/ethnicityandnationalident ityinenglandandwales/2012-12-11
- Public Health England (2015). *Promoting children's and young people's emotional health and well-being: A whole school and college approach*. London, UK: Author.
- Pybis, J., Cooper, M., Hill, A., Cromarty, K., Levensley, R., Murdoch, J., & Turner, N. (2014). Pilot randomised controlled trial of school-based humanistic counselling for psychological distress in young people: Outcomes and methodological reflections. *Counselling and Psychotherapy Research*, 15(4), 241–250. doi:10.1080/14733145.2014.905614
- R Core Team (2014). R: *A language and environment for statistical computing*. Vienna, Austria: R Foundation for Statistical Computing. Retrieved from http://www.R-project.org/
- Rogers, C. R. (1959). A theory of therapy, personality and interpersonal relationships as developed in the client-centered framework. In S. Koch (Ed.), *Psychology: A study of science*, Vol. 3 (pp. 184– 256). New York, NY: McGraw-Hill.
- Rosenberg, M. (1965). *Society and the adolescent self-image*. Princeton, NJ: Princeton University Press.
- Roth, A., Hill, A., & Pilling, S. (2009). *The competences required to deliver effective humanistic psychological therapies*. London, UK: University College London.
- Sandell, R., Clinton, D., Frövenholt, J., & Bragesjö, M. (2011). Credibility clusters, preferences, and helpfulness beliefs for specific forms of psychotherapy. *Psychology and Psychotherapy: Theory, Research and Practice*, 84, 425–441. doi:10.1111/j.2044-8341.2010.02010.x

- Sanders, P., & Hill, A. (2014). Counselling for depression: A person-centred and experiential approach to practice. London, UK: Sage.
- Schmitt, D. P., & Allik, J. (2005). Simultaneous Administration of the Rosenberg Self-Esteem Scale in 53 nations: Exploring the universal and culture-specific features of global self-esteem. *Journal of Personality and Social Psychology*, 89(4), 623–642. doi:10.1037/0022-3514.89.4.623
- Torgerson, D. J., & Torgerson, C. J. (2008). *Designing randomised controlled trials in bealth, education and the social sciences: An introduction*. Basingstoke, UK: Palgrave.
- Twigg, E., Barkham, M., Bewick, B. M., Mulhern, B., Connell, J., & Cooper, M. (2009). The Young Person's CORE: Development of a brief outcome measure for young people. *Counselling and Psychotherapy Research*, 9(3), 160–168. doi:10.1080/14733140902979722
- Twigg, E., Cooper, M., Evans, C., Freire, E., Mellor-Clark, J., McInnes, B., & Barkham, M. (2015). Acceptability, reliability, referential distributions and sensitivity to change in the Young Person's Clinical Outcomes in Routine Evaluation (YP-CORE) outcome measure: Replication and refinement. *Child and Adolescent Mental Healtb*, 21(2), 115–123. doi:10.1111/camh.12128
- Vostanis, P., Humphrey, N., Fitzgerald, N., Deighton, J., & Wolpert, M. (2013). How do schools promote well-being among their students: Findings from a national scoping survey of mental health provision in English schools. *Child and Adolescent Mental Health*, 18(3), 151–157. doi:10.1111/j.1475-3588.2012.00677

World Health Organization (2006). The world health report. Geneva, Switzerland: Author.

Received 11 August 2015; revised version received 14 June 2016